


Performance

	Series 37	
Torque (Nm)	Nominal#1	115
	Max Running#2	187
	Max Start-Up	281
Input Speed	Max (rpm)	3000
Thermal Limit	Power (kW)	9
Backlash	arcmin	9 to 16
Efficiency	(%)	95% - 98%
Service Life	(hours)	>10000
Housing Material		SG Iron
Oil Quantity	Litres	0.29
	Pints	0.5
Weight (kg)	2 Way - 2:1 +	12
	3 Way - 2:1 +	12.5

Notes:

#1 Nominal torque values at running speeds of 1500 rpm #2 Maximum running torque value at speed of 10 rpm Full detailed performance for each unit refer to page 12 & 13

Accessories & Options



Food Grade

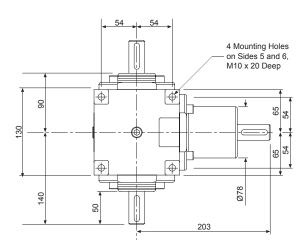
Temperature

High

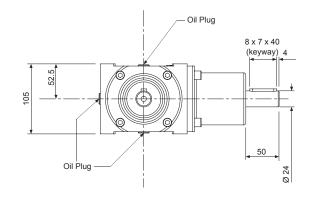
3 Way Solid Shaft

N370S30-20





Tapped hole in end of each solid drive shaft - M8 x 25mm Deep



Notes:

- 1. All dimensions in mm unless otherwise stated
- 2. Dimensions subject to chane without notice

Nuclear

Rated

Low Temperature