

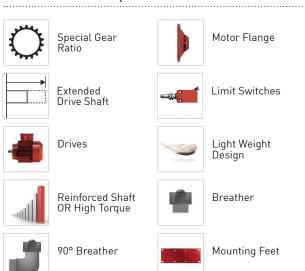
Performance

Series 39		
Torque (Nm)	Nominal#1	481
	Max Running#2	935
	Max Start-Up	1403
Input Speed	Max (rpm)	3000
Thermal Limit	Power (kW)	49
Backlash	arcmin	7 to 10
Efficiency	(%)	95% - 98%
Service Life	(hours)	>10000
Housing Material		SG Iron
Oil Quantity	Litres	1.71
	Pints	3
Weight (kg)	2 Way - 1:1 & 1.5:1	38
	2 Way - 2:1 +	45
	3 Way - 1:1 & 1.5:1	46.5
	3 Way - 2:1 +	53

Notes:

#1 Nominal torque values at running speeds of 1500 rpm #2 Maximum running torque value at speed of 10 rpm Full detailed performance for each unit refer to page 12 & 13

Accessories & Options





Submersible

Shaft Cover



Nuclear Rated



Iow Temperature





Stainless Steel



Corrosion Protection



Food Grade

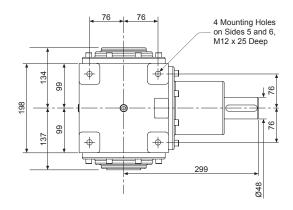


High Temperature

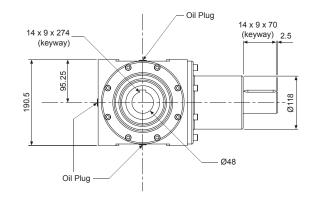
3 Way Hollow Shaft

N390H30-10





Tapped hole in end of each solid drive shaft - M12 x 30mm Deep



- 1. All dimensions in mm unless otherwise stated
- 2. Dimensions subject to chane without notice