


### Performance

Series 42		
Torque (Nm)	Nominal#1	6195
	Max Running#2	7000
	Max Start-Up	10500
Input Speed	Max (rpm)	3000
Thermal Limit	Power (kW)	190
Backlash	arcmin	7 to 10
Efficiency	(%)	95% - 98%
Service Life	(hours)	>10000
Housing Material		SG Iron
Oil Quantity	Litres	7
	Pints	12.3
Weight (kg)	2 Way - 2:1 +	215
	3 Way - 2:1 +	223

### Notes:

#1 Nominal torque values at running speeds of 1500 rpm #2 Maximum running torque value at speed of 10 rpm Full detailed performance for each unit refer to page 12 & 13

## Accessories & Options





Low Temperature

Submersible

Nuclear



Food Grade

Corrosion Protection

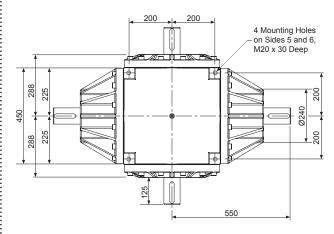


High Temperature

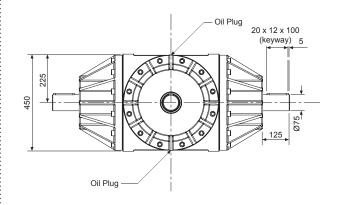
# 4 Way Solid Shaft

N420S40-20





Tapped hole in end of each solid drive shaft - M16 x 38mm Deep



### Notes

- 1. All dimensions in mm unless otherwise stated
- 2. Dimensions subject to chane without notice